

Eva J. Henry - District #1 Charles "Chaz" Tedesco - District #2 Erik Hansen - District #3 Steve O'Dorisio - District #4 Jan Pawlowski - District #5

STUDY SESSION AGENDA TUESDAY April 7, 2015

STUDY SESSION WILL BEGIN APPROXIMATELY 15 MINUTES AFTER CONCLUSION OF PUBLIC HEARING.

ALL TIMES LISTED ON THIS AGENDA ARE SUBJECT TO CHANGE.

10:30 A.M.	ATTENDEE(S): ITEM:	Kristin Sullivan Legislative Working Group Update
11:00 A.M.	ATTENDEE(S): ITEM:	Theresa Wilson / Nancy Duncan / Pernell Olson First Amendment to 2015 Budget
11:30 A.M.	ATTENDEE(S):	Raymond Gonzales / Nathan Mosley / Melanie Snodell / Mary Willis
	ITEM:	2015 County Fair Update
11:40 A.M.	ATTENDEE(S): ITEM:	Raymond Gonzales / Jeffery Maxwell / Norman Wright 5 Year Stormwater CIP Plan
12:10 P.M.	ATTENDEE(S):	Norman Wright / Joelle Greenland
12010 10111	ITEM:	Consolidated Plan / Annual Action Plan
12:40 P.M.	ATTENDEE(S): ITEM:	Todd Leopold Administrative Item Review / Commissioner Communications
1:10 P.M.	ATTENDEE(S): ITEM:	Heidi Miller / Jeffery Maxwell / Jeanne Shreve Executive Session Pursuant to C.R.S. 24-6-402(4)(b) and (e) for the Purpose of Negotiation Discussions and Discussion of Matters Required to be Kept Confidential Regarding Transportation Project
1:40 P.M.	ATTENDEE(S): ITEM:	Heidi Miller Executive Session Pursuant to C.R.S. 24-6-402(4)(b) for the Purpose of Receiving Legal Advice Regarding Contract for Printing Services
2:10 P.M.	ATTENDEE(S): ITEM:	Heidi Miller Motion to Adjourn into Executive Session Pursuant to C.R.S. 24-6-402(4)(b) and (e) for the Purpose of Receiving Legal Advice and Negotiation Strategy Regarding Development at DIA

(AND SUCH OTHER MATTERS OF PUBLIC BUSINESS WHICH MAY ARISE)



STUDY SESSION AGENDA ITEM

DATE: April 7, 2015

SUBJECT: First Amendment to 2015 Budget

FROM: Theresa Wilson, Senior Budget Analyst

AGENCY/DEPARTMENT: Budget Office

ATTENDEES: Budget Office Staff (Nancy Duncan, Theresa Wilson, Pernell Olson)

PURPOSE OF ITEM: To review carryover and budget amendment items recommended as part of the First Amendment to the 2015 Budget and answer any associated questions.

STAFF RECOMMENDATION: To present information regarding the First Amendment to the 2015 Budget to the Board of County Commissioners and answer any questions.

BACKGROUND:

The Annual Budget is a financial plan and is adopted prior to the start of the fiscal year. Budget Amendments are periodically required to properly incorporate items into the Annual Budget as they arise during the course of the fiscal year. See attached summary and detail for more information regarding items included in this particular amendment.

AGENCIES, DEPARTMENTS OR OTHER OFFICES INVOLVED:

County Manager's Office and Budget Office

ATTACHED DOCUMENTS:

2015 1st Budget Amendment Summary 2015 1st Budget Amendment Detail **FISCAL IMPACT:**

Either mark X if there is no fiscal impact or provide the following information for the recommended action:

Fund(s):	
Cost center(s):	
Self-generated / dedicated revenues:	\$
Annual operating costs:	\$
Annual net operating (cost) / income:	\$
Capital costs:	\$
Expenditure included in approved operating budget:	\$
Expenditure included in approved capital budget:	\$
New FTEs requested:	

Fiscal impact is summarized at the fund level and detailed at the spending agency level in supporting documentation. Given the length, those documents are attached for full disclosure of fiscal impact.

APPROVAL SIGNATURES:

APPROVAL OF FISCAL IMPACT:

Todd Leopold, County Manager

Budget / Pinance

Raymond H. Gonzales, Deputy County Manager

Ed Finger, Deputy County Manager

AMENDMENTS

First Amendment to the 2015 Budget Resolution No. TBD For Adoption on April 7, 2014 Study Session: March 31, 2015



Department - (Division)	Source of Funding (Carryover, Fund Balance, Grant, Miscellaneous Revenue)	Expenditure Amount	Revenue Amount	Use of Fund Balance	Ongoing (X)	Reason for Amendment	FTE
GENERAL FUND							
County Manager-Performance and Innovation	Fund Balance	\$25,900		\$25,900		TryLingual Adams Program - Purchase of Rosetta Stone.	
County Manager-Performance and Innovation	Fund Balance	\$50,000		\$50,000		Innovation Fund Initial Kick-Off Funding.	
District Attorney	Fund Balance	\$0	\$0	\$0	х	Reclassify position DA1696 from a Temp Full/Part Time (TFP) to a Project Designated (PJ2) position to be consistent with other grant funded positions within the DA's Office. This has \$0 budget impact, but a 0.5 FTE increase (temp positions are not included in the FTE count).	0.5
District Attorney	Fund Balance	\$11,190		\$11,190	х	Temp Labor for Diversion. This line item was not entered or overwritten during the 2015 budget development process, so is not currently budgeted. This amount would cover 3 months of a Diversion Counselor, if needed for turnover or FMLA coverage.	
Parks-Open Space (Weed & Pest)	Grant	\$51,000	\$51,000			Barr Lake - Wetland and Riparian Restoration. Grant revenue from Colorado Parks and Wildlife Wetlands Program.	
Sheriff's Office-Patrol Division	Grant	\$40,000	\$40,000			CDOT Grant for overtime for events during first half of 2015.	
TOTAL GENERAL FUND CAPITAL FACILITIES FUND		\$178,090	\$91,000	\$87,090			0.5
Facilities-Children & Family Services	Fund Balance	\$20,000		\$20,000		Replacement of two air conditioning compressors.	
TOTAL CAPITAL FACILITIES FUND ROAD & BRIDGE FUND		\$20,000	\$0	\$20,000			0.0
Transportation	Fund Balance	\$30,000		\$30,000		Funding for the cost of the Planning and Environmental Linkage (PEL) study for U.S. 85. This is related to the 2015 Countywide Transportation Priorities and was approved during a Study Session on 3/3/15.	
Transportation	Fund Balance	\$25,000		\$25,000		Funding for 2015 payment to Boulder County for local match toward the federally funded study pertaining to SH 7. The County's letter of commitments was signed and sent after the 2015 budget was developed, therefore this was not originally budgeted. This was approved during a Study Session on 3/3/15.	
Transportation	Fund Balance	\$14,142		\$14,142		Funding for the payment to RTD for the Federal Heights Call-n-Ride Project, which was not originally budgeted.	

Department - (Division)	Source of Funding (Carryover, Fund Balance, Grant, Miscellaneous Revenue)	Expenditure Amount	Revenue Amount	Use of Fund Balance	Ongoing (X)	Reason for Amendment	FTE
Transportation	Grant Revenue/ Fund Balance	\$50,000	\$45,750	\$4,250		CDOT FTA grant for rural transportation enhancement study along East I-70 corridor. \$10K local match being split amongst Town of Bennett (\$1,500), Arapahoe County (\$4,250), and Adams County (\$4,250). Grant agreement approved by the BOCC on 2/16/15.	
Transportation	Fund Balance	\$100,000		\$100,000		Funding for the County's match toward the federally funded US 85 & 60th Avenue intersection improvements feasibility study. This was approved during a Study Session on 3/3/15.	
TOTAL ROAD & BRIDGE FUND		\$219,142	\$45,750	\$173,392			0.0

SOCIAL SERVICES FUND

Human Services	State Revenue	\$5,000		×	Child Welfare Hotline implementation - computers, phones, salaries, supplies.	2.0
Human Services	State Revenue	\$5,000		х	Child Welfare Hotline implementation - computers, phones, salaries, supplies.	
Human Services	State Revenue	\$30,000		x	Child Welfare Hotline implementation - computers, phones, salaries, supplies.	
Human Services	State Revenue	\$85,960		×	Child Welfare Hotline implementation - computers, phones, salaries, supplies.	
Human Services	State Revenue		\$125,960	х	Child Welfare Hotline implementation - computers, phones, salaries, supplies.	
Human Services	Fed/State Revenue	\$245,914		X	Replacement of State HCPF contract employees.	8.0
Hurnan Services	Fed/State Revenue	\$15,055		X	Replacement of State HCPF contract employees.	
Human Services	Fed/State Revenue	\$3,514		X	Replacement of State HCPF contract employees.	
Human Services	Fed/State Revenue	\$4,918		X	Replacement of State HCPF contract employees.	
Human Services	Fed/State Revenue	\$30,613		X	Replacement of State HCPF contract employees.	
Human Services	Fed/State Revenue	\$19,323		X	Replacement of State HCPF contract employees.	
Human Services	Federal Revenue		\$239,503	X	Replacement of State HCPF contract employees.	
Human Services	State Revenue		\$79,834	X	Replacement of State HCPF contract employees.	
Human Services	Tri-Cty/HCPF Revenue	\$28,200		X	1 FTE to work with new Medicaid off site agency, Tri-County.	1.0
Human Services	Tri-Cty/HCPF Revenue	\$1,726		X	1 FTE to work with new Medicaid off site agency, Tri-County.	
Human Services	Tri-Cty/HCPF Revenue	\$403		X	1 FTE to work with new Medicaid off site agency, Tri-County.	
Human Services	Tri-Cty/HCPF Revenue	\$564		X	1 FTE to work with new Medicaid off site agency, Tri-County.	
Human Services	Tri-Cty/HCPF Revenue	\$3,510		X	1 FTE to work with new Medicaid off site agency, Tri-County.	
Human Services	Tri-Cty/HCPF Revenue	\$2,216		X	1 FTE to work with new Medicaid off site agency, Tri-County.	
Human Services	Tri-Cty/HCPF Revenue	\$100		X	1 FTE to work with new Medicaid off site agency, Tri-County.	
Human Services	Tri-Cty/HCPF Revenue	\$400		X	1 FTE to work with new Medicaid off site agency, Tri-County.	
Human Services	HCPF Revenue		\$27,839	X	1 FTE to work with new Medicaid off site agency, Tri-County.	
Human Services	Tri-Cty Revenue		\$9,280	X	1 FTE to work with new Medicaid off site agency, Tri-County.	
Human Services	Fund Balance	\$0		x	Create 10 new FTEs to cover turnover. Vacancy savings will cover actual personnel costs.	10.0

TOTAL SOCIAL SERVICES FUND \$482,416 \$482,416 \$0 21.0

Department - (Division)	Source of Funding (Carryover, Fund Balance, Grant, Miscellaneous Revenue)	Expenditure Amount	Revenue Amount	Use of Fund Balance	Ongoing (X)	Reason for Amendment	FTE
CONSERVATION TRUST FUND							
Conservation Trust Fund-Rotella Park	Fund Balance	\$100,000		\$100,000		Rotella Park - Picnic Tables, Trash Receptacles, New Electrical Service.	
TOTAL CONSERVATION TRUST FUND		\$100,000	\$0	\$100,000			0.0
OPEN SPACE SALES TAX FUND							
pen Space Sales Tax-S Platte Pedestrian Bridge	Sales Tax	\$114,825		\$114,825		Grant Closeout for South Platte Pedestrian Bridge - 136th.	
TOTAL OPEN SPACE SALES TAX FUND		\$114,825	\$0	\$114,825			0.0
OPEN SPACE PROJECTS FUND							
Open Space Sales Tax-S Platte Pedestrian Bridge	Transfer		\$114,825	(\$114,825)		Grant Closeout for South Platte Pedestrian Bridge - 136th.	
OTAL OPEN SPACE PROJECTS FUND		\$0	\$114,825	(\$114,825)		•	0.0
TORMWATER UTILITY FUND							
ransportation	Fund Balance	\$100,000		\$100,000		Additional funds to cover expense for utility conflicts that were not anticipated at the time the 2015 Utah Junction Clay Street Outfall Project budget was finalized.	
itormwater	Fund Balance	\$57,000		\$57,000	X	Anticipated bank charges for credit card payments.	
OTAL STORMWATER UTILITY FUND		\$157,000	\$0	\$157,000			0.0
RONT RANGE AIRPORT FUND							
ront Range Airport	Fund Balance	\$21,000		\$21,000		Replacement of voice recorder at the air traffic control tower. This equipment is required by the FAA. The existing voice recorder is no longer supported by the manufacturer.	
ront Range Airport	Transfer	(\$50,000)		(\$50,000)		Transfer funds from personnel services to professional services for wastewater treatment	
ront Range Airport	Transfer	\$50,000		\$50,000		plant service provider. Previous plant operator resigned in early March and the County is contracting with a service provider for the remainder of the year.	
OTAL FRONT RANGE AIRPORT FUND		\$21,000	\$0	\$21,000			0.0
TOTAL ALL FUNDS 2015 15T AMENDAGAT		- 44 202 472	4777 004	Á550 402		e e e e e e e e e e e e e e e e e e e	
OTAL ALL FUNDS - 2015 1ST AMENDMENT		\$1,292,473	\$733,991	\$558,482			21.

CARRYOVERS

First Amendment to the 2015 Budget Resolution No. TBD For Adoption on April 7, 2014

Study Session: March 31, 2015



		2014 Proj	ect Status			Ca	rryover Requ	uest		
Department-Division	Project Name	2014 Budget	2014 Actuals	2014 YE Remaining	% Project Complete	Expenditure Amount	Revenue Amount	Use of Fund Balance	Reason for Carryover	FTE
GENERAL FUND										
Admin/Org	Video and Sound System Maintenance	\$75,000	\$0	\$75,000	0%	\$75,000		\$75,000	Conference Center sound system installation, including high definition multimedia interface (HDMI) capabilities.	
Admin/Org	Public Art Commission's O&M Funding	\$40,000	\$656	\$39,344	2%	\$39,344		\$39,344	Carryover balance of 2014 Public Art Commission's O&M funding to Art Collection line item for use toward public art projects.	
Admin/Org	Public Art Commission's Art Collection Funding	\$268,088	\$60,000	\$208,088	22%	\$208,000		2,55,51,71,71,72,73	Carryover balance of Visual Art Commission's Art Collection funding for ongoing projects. In 2014, \$60,000 was spent. In 2015, a lobby and other Government Center projects will be completed.	
Clerk & Recorder-Motor Vehicle Registration	MV TVs	\$13,100	\$0	\$13,100	0%	\$13,100		\$13,100	Televisions for Motor Vehicle offices.	
Clerk & Recorder-Motor Vehicle Registration	Wi-Fi & Lobby Mgmt	\$16,500	\$0	\$16,500	0%			\$16,500	Wi-Fi at Motor Vehicle satellite offices and lobby management system.	
Clerk & Recorder-Motor Vehicle Registration	Customer Queuing System	\$195,000	\$0	\$195,000	0%	\$195,000		\$195,000	Lobby management system.	
Clerk & Recorder-Recording	Microfilm Replacement	\$66,789	\$8,350	\$58,439	28%	\$66,789		\$66,789	Continuation of microfilm replacement project.	
Clerk & Recorder-Recording	Computer Replacement	\$27,885	\$5,945	\$21,940	21%	\$12,000		\$12,000	Replacement of computers originally scheduled for 2014, but that did not occur prior to year-end.	
Facilities-Justice Center-Storage Mezzanine	Storage Mezzanine	\$67,500	\$4,208	\$63,292	6%	\$63,290		\$63,290	Finish metal storage mezzanine for storage of shop equipment.	
Facilities-Justice Center-HVAC	HVAC Controls	\$44,850	\$30,000	\$14,850	67%	\$14,850		\$14,850	HVAC controls upgrade completed in February 2015.	
Facilities-Administration Bldg-Strasburg Sewer	Strasburg Sewer	\$68,000	\$6,690	\$61,310	10%	\$61,310			Design of Strasburg Sewer.	
Facilities-Adams County Service Center-DNA Lab	DNA Lab at Substation	\$173,925	\$171,134	\$2,791	98%	\$2,790		\$2,790	Forensic lab work completed in February 2015; final closeout advertising.	
Facilities-SO Maintenance-Detention Sewer Align	Detention Sewer Realign	\$400,000	\$3,050	\$396,950	1%	\$396,950		\$396,950	Scope has now changed to tying Strasburg Facility to local sewer line.	
Facilities-SO Maintenance-Carpet Replacement	DF Replacement Carpet	\$135,000	\$110,058	\$24,942	82%	\$24,940		\$24,940	Carpet replacement started, but not completed in 2014.	
Facilities-SO Maintenance-Concrete Repair	Women's Work Release	\$45,000	\$31,786	\$13,214	71%	\$13,200		\$13,200	Women's work release concrete sidewalk and assessment.	
Facilities-SO Maintenance-Parking Lots Repairs	Facility Parking Repairs	\$193,149	\$123,408	\$69,741	84%	\$54,730		\$54,730	Parking Lot repairs completed with exception of assessment.	
Facilities-SO Maintenance-Exterior Lighting	DF Exterior Sec lighting	\$15,000	\$0	\$15,000	0%	\$15,000		\$15,000	Not started due to work load; to be started in 2015.	
Facilities-Transportation Ops & Maintenance	Salt and Sand Dome	\$300,000	\$200,892	\$99,108	67%	\$99,100		\$99,100	Structure complete; asphalt apron around building to be completed Spring 2015.	
Information Technology	ESRI Software License	\$83,970	\$27,666	\$56,304	20%	\$56,304		\$56,304	GIS Mapping on-line subscription service. Active project with anticipated 3rd Quarter 2015 completion date, based on growth of on-line services.	
Information Technology	Pictometry	\$466,980	\$250,573	\$216,407	50%	\$212,000		\$212,000	The state of the s	
Information Technology	GIS Training and Education	\$23,550	\$3,471	\$20,079	5%	\$7,000		\$7,000	2nd Quarter local conference for all GIS team members. Funding used for training non-IT employees (Planning, etc.) and tracked separately.	
Information Technology	SQL Clustering	\$16,000	\$0	\$16,000	0%	\$16,000		\$16,000	Active project with anticipated 4th Quarter 2015 completion date. Project completion delayed due to priority tasks related to stormwater.	
Information Technology	Data Warehouse Phase I	\$150,000	\$0	\$150,000	0%	\$150,000		\$150,000	Active project - currently evaluating various systems with the Innovation Team,	
Information Technology	Human-Adult Services Doc. Mgmt.	\$394,804	\$190,980	\$203,824	48%	\$203,824		\$203,824	Phase 3 of Human Services workflow automation - development and expansion of automation as Human Services' processes change.	
Information Technology	Security Testing	\$25,000	\$1,233	\$23,767	10%	\$23,767		\$23,767	The state of the s	
Information Technology	VMWare Infrastructure	\$147,356	\$0	\$147,356	20%	\$90,000		\$90,000	Continued build out of virtual infrastructure.	
Information Technology	SharePoint Upgrade	\$183,484	\$127,224	\$56,260	84%			\$31,000	Active project with anticipated 2nd Quarter completion date.	
Information Technology	Gen Application Development	\$51,295	\$0	\$51,295	25%				Contractual services for miscellaneous small projects,	

		2014 Proj	ect Status			Car	ryover Reque	est		
Department-Division	Project Name	2014 Budget	2014 Actuals	2014 YE Remaining	% Project Complete	Expenditure Amount	Revenue Amount	Use of Fund Balance	Reason for Carryover	FT
nformation Technology	Microsoft Office 2010 Upgrade	\$245,100	\$0	\$245,100	0%	\$245,100		\$245,100	Active project with anticipated 3rd Quarter 2015 completion date. Project scheduled to begin after upgrade from XP to Windows 7 is done, which is currently 65% complete.	
nformation Technology	Cisco VOIP Roll-out	\$450,000	\$331,784	\$118,216	70%	\$118,216		\$118,216	Continued roll-out of VOIP system - Animal Shelter and Parks to be upgraded after the Jail.	
nformation Technology	VOIP Roll-out	\$23,500	\$0	\$23,500	70%	\$23,500		\$23,500		_
nformation Technology	WAN Fiber	\$471,516	\$94,351	\$377,165	21%	\$377,165		\$377,165	Active project with anticipated 2nd Quarter 2015 completion date - WSC connection after Park 1200 fiber.	
Parks-Regional Park	Regional Park Wi-Fi	\$65,000	\$6,900	\$58,100		\$58,100			Regional Parks Wi-Fi System Enhancement	
Parks-Regional Park	Lift Station Rehabilitation	\$887,549	\$49,250	\$838,299	5%	\$838,299		\$838,299	Regional Parks Lift Station Rehabilitation.	\perp
Parks-Regional Park	Reg Park Elec Upgrades	\$325,000	\$308,315	\$16,685	95%	\$16,685		\$16,685	Regional Park Phase II Electrical-as builds	
Parks-Regional Park	Clean Fill Debetz Pit	\$170,347	\$8,575	\$161,772	95%	\$161,772		\$161,772	Site Reclamation.	
Parks-Regional Park	Brantner Gulch imp	\$71,399	\$7,604	\$63,795	95%	\$63,795	\$55,821	\$7,974	Brantner Gulch Fairgrounds - 2013 Flood-FEMA	
Parks-Regional Park	Mann Lakes -FEMA repairs	\$1,174,147	\$41,620	\$1,132,527	95%	\$1,132,527	\$990,962	\$141,565	Mann Lakes Flood Erosion - 2013 Flood-FEMA	
Parks-Fair	Roll out of new Fair Logo	\$17,950	\$0	\$17,950	100%	\$17,950		\$17,950	Roll out of 2015 Fair Logo	
Parks-Fair	Fair Blueprint	\$10,400	\$5,200	\$5,200	100%	\$5,200		\$5,200	Fair sponsorship blueprint for 2015 Adams County Fair.	
Planning & Development	Technology Update/Replacements	\$4,600	\$0	\$4,600	50%	\$3,000		\$3,000	Carryover and consolidate balances from 10821401 (Technology update/replacements) and 10821402 (Boards - iPads) into 10821401. \$1,593 was spent out of the base budget, so only \$3,000 is being requested for carryover - for 5 iPads @ \$600 each (1 for Environmental Analyst, 2 for Assistant Planners, and 2 for Planning Commission/Board of Adjustment Members.	
Planning & Development	Implementation of Comp Plan	\$100,000	\$25,000	\$75,000	25%	\$75,000		\$75,000	Planning would like to carryover remaining balances in the Implementation of Comp Plan (10821302), Federal Blvd. Corridor Study (10821304), and Federal Blvd. Corridor Plan (10821405) projects and consolidate them in the Implementation of Comp Plan project.	
Planning & Development	Federal Blvd. Corridor Study	\$20,000	\$0	\$20,000		\$20,000		\$20,000	These projects are strongly connected and viewed as components of one overall project. In 2014, \$25K was spent on the Federal Blvd. Framework Plan. In 2015, the \$245K total fremaining would be spent on the Trails Master Plan coordination with Araphoe County	
Planning & Development	Federal Blvd Corridor Plan	\$150,000	\$0	\$150,000		\$150,000		\$150,000	and Brighton/Adams County Agritourism (~\$10K) and the Greater Area Plan along with other high priority Comp Plan projects (~\$235K).	
Sheriff's Office-Misc Small Grants	JAG Grant	\$113,734	\$85,884	\$27,850		\$27,850		\$27,850	JAG Grant Carryover - complete 2016.	
heriff's Office-Misc Small Grants	JAG Grant	\$124,346	\$3,871	\$120,475		\$120,475		\$120,475	JAG Grant Carryover - complete 2015.	T
Sheriff's Office-Detention Facility	Jail Based Behavioral	\$252,474	\$68,200	\$184,274		\$184,274		\$184,274	Jail Based Behavioral Health Services Grant continuation,	
Transportation	Strasburg MDP	\$154,123	\$72,707	\$81,416	52%	\$81,416		\$81,416	Strasburg Master Drainage Plan (MDP). Project not completed in 2014.	
Transportation	Clay Street Community Trail	\$2,482,072	\$100,064	\$2,382,008		\$2,382,008	\$1,000,000	\$1,382,008	Clay Street Community Trail. Project not completed in 2014, Clay Street drainage and utility relocation were completed first. Received approval from CDOT to advertise in January 2015. We will receive \$1 million in DRCOG funds.	
TOTAL GENERAL FUND		\$11,000,482	\$2,566,649	\$8,433,833		\$8,315,415	\$2,046,783	\$6,268,632		0
CAPITAL FACILITIES FUND										
Facilities-Government Center (General)	General	\$7,817,010	\$584,659	\$7,232,351	N/A	\$3,600,000		\$3,600,000	Carryover for Government Center not expended-General Use.	
Facilities-Government Center (Fitness Center)	Fitness Center	\$400,000	\$0	\$400,000	0%	\$400,000		\$400,000	Fitness Center to be completed 2015.	
Facilities-Park 1200	Park 1200	\$10,000,000	\$9,812,269	\$187,731	100%	\$187,000		\$187,000	Carryover for building design. Purchase of land and building completed in 2014	
TOTAL CAPITAL FACILITIES FUND		\$18,217,010	\$10,396,928	\$7,820,082		\$4,187,000	\$0	\$4,187,000		0

The second second		2014 Proje	ect Status			Car	ryover Reque	est		
Department-Division	Project Name	2014 Budget	2014 Actuals	2014 YE Remaining	% Project Complete	Expenditure Amount	Revenue Amount	Use of Fund Balance	Reason for Carryover	FTE
ROAD & BRIDGE FUND										
Transportation	ADA Transition Plan	\$289,979	\$187	\$289,792	5%	\$289,792		\$289,792	ADA Transition Plan. Awarded in 2014. Project kicked off during first quarter of 2015.	
Transportation	Pecos St I-76 to 52nd Ave.	\$539,365	\$262,507	\$276,858	46%	\$276,858		\$276,858	Pecos St I-76 to 52nd Ave. Project not completed in 2014.	
Transportation	Washington St. Phase IV Constr.	\$5,600,000	\$1,760,246	\$3,839,754		\$3,839,754		\$3,839,754	Washington St. Phase IV Construction. Project not completed in 2014.	
Transportation	Washington St. Phase IV Design	\$253,814	\$28,619	\$225,195		\$40,000		\$40,000	Carryover \$40K of the \$225K remaining balance of Washington St. Phase IV Design project to cover remaining design and geotech costs related to design support during construction.	
Transportation	Countywide Transp Priorities	\$25,000	\$3,267	\$21,733	100%	\$21,733		\$21,733	Countywide Transportation Priorities, Carryover funds will be used for Smart Commute.	
Transportation	104th Ave. (SH 44) @ 5 Platte	\$500,000	\$0	\$500,000		\$500,000		\$500,000	104th Ave. (SH 44) @ S. Platte. Project not completed in 2014. Final bill will be received once CDOT completes project.	
TOTAL ROAD & BRIDGE FUND		\$7,208,158	\$2,054,826	\$5,153,332		\$4,968,137	\$0	\$4,968,137	- Company of the Comp	0.0
WASTE MANAGEMENT FUND										
Transportation	Clay Street Outfall	\$1,898,278	\$0	\$1,898,278		\$1,898,278		\$1,898,278	Clay Street Outfall Project. Project not completed in 2014. Approved agreement with RTD/DTP. Payment will be made once all work has been completed.	
Solid Waste Operations	Clean up of Old Shooting Range	\$100,000	\$0	\$100,000		\$100,000		\$100,000	Study of Old Shooting Range Cleanup.	
TOTAL WASTE MANAGEMENT FUND		\$1,998,278	\$0	\$1,998,278	0%	\$1,998,278	\$0	\$1,998,278		0.0
HEADSTART FUND										
Headstart	CPP Funds School Dist 50	\$131,220	\$114,963	\$16,257	88%	\$16,257		\$16,257	CPP funds for use in normal HS expenses for School District 50.	0.0
Headstart	CPP Funds School Dist 27J	\$136,080	\$84,672	\$51,408	62%	\$51,408			CPP funds for use in normal HS expenses for School District 271.	0.0
Headstart	CPP Funds School Dist 14	\$70,762	\$61,097	\$9,665	86%	\$9,665			CPP funds for use in normal HS expenses for School District 14.	0.0
Headstart	CACFP Food Funds	\$188,463	\$124,813	\$63,650	66%	\$63,650	N 2 2 1		CACFP food funds.	0,0
TOTAL HEADSTART FUND	2121112222222	\$526,525		\$140,980		\$140,980	\$0	\$140,980	partit (66.18162)	0.0
GOLF COURSE FUND										
Golf Course	Golf Course-2013 Flood	\$300,000	SO	\$300,000		\$300,000	\$262,500	\$37,500	Berm Repair - 2013 Flood. BoCC Public Hearing on March 17, 2015	
Golf Course	Phase I Sprinkler Heads	\$22,010	\$5,950	\$16,060		\$16,060			Will be completed in November 2015	
Golf Course	#15 Tie Wall	\$29,630		\$29,630		\$29,630			Will be completed in November 2015 weather permitting.	
TOTAL GOLF COURSE FUND	HAD THE WHIL	\$351,640		\$345,690		\$345,690	\$262,500	\$83,190		0.0
FLEET MANAGEMENT FUND										
Fleet	Asphalt Patch Truck Replace	\$200,000	\$0	\$200,000	0%	\$165,961		\$165,961	Replacement of asphalt truck - payment will not be made until delivery in 2015. \$200,000 was originally budgeted in 2014 and \$0 has been expended. Delivery expected shortly after final assembly occurs on April 15th.	
Fleet	Tandern Axle Dump Trucks	\$1,800,000	\$0	\$1,800,000	0%	\$1,511,521		\$1,511,521	Replacement of 9 tandem axle dump trucks - payment will not be made until delivery in 2015. \$1,800,000 was originally budgeted in 2014 and \$0 has been expended. Two units expected to be delivered each month in April-June.	

		2014 Proj	ect Status			Car	ryover Reque	est		
Department-Division	Project Name	2014 Budget	2014 Actuals	2014 YE Remaining	% Project Complete	Expenditure Amount	Revenue Amount	Use of Fund Balance	Reason for Carryover	FT
Fleet	Parks and Trails 1/2 Ton	\$30,689	\$0	\$30,689	0%	\$30,689		\$30,689	Replacement of 1 compact truck for Parks - payment will not be made until delivery in 2015. A 1/2 ton truck was originally budgeted at \$25,000, but Parks opted for a compact truck instead - supplemental funding of \$5,689 was approved to provide for the full state bid amount for a compact truck in 2014. However, the state bid expired before Fleet could order the compact truck. Fleet will order the compact truck upon approval of this carryover request.	
TOTAL FLEET MANAGEMENT FUND		\$2,030,689	\$0	\$2,030,689		\$1,708,171	\$0	\$1,708,171		0.0
CONSERVATION TRUST FUND										
Parks-Open Space	Rotella Parks and Shelter	\$883,520	\$549,751	\$333,769		\$333,769		\$333,769	Rotella Park.	
Parks-Open Space	Twin Lakes Park Renovation	\$250,000	\$0	\$250,000		\$250,000		\$250,000	Twin Lakes Park Renovation Design, Fall 2015 start date.	
CONSERVATION TRUST FUND		\$1,133,520	\$549,751	\$583,769		\$583,769	\$0	\$583,769		0.0
OPEN SPACE PROJECTS FUND										
Parks-Open Space	120th Ave Ped Bridge	\$1,900,000	\$120,776	\$1,779,224		\$1,779,224	\$1,475,000	\$304,224	South Platte River Trail - 108th to 120th Avenue. Revenue received from GOCO, ADCO Open Space, and Urban Drainage and Flood Control District.	
Parks-Open Space	Food Dist/Sub Area Plan	\$150,000	\$0	\$150,000		\$150,000		\$150,000	Sub Area Plan for Local Food Production District IGA with City of Brighton. The payt sten is	
Parks-Open Space	88th Ave OS Restoration	\$3,100,000	\$0	\$3,100,000		\$3,100,000	\$2,885,000	\$215,000	88th Avenue Open Space Restoration with revenue from the state, Open Space Advisory Board, Colorado Division of Wildlife, and Urban Drainage and Flood Control District.	
TOTAL OPEN SPACE PROJECTS FUND		\$5,150,000	\$120,776	\$5,029,224		\$5,029,224	\$4,360,000	\$669,224		0.0
FRONT RANGE AIRPORT FUND										
Front Range Airport	Fire Hydrant Project	\$40,000	\$0	\$40,000	0%	\$40,000		\$40,000	Fire hydrant project required by Bennett Fire. \$40,000 was appropriated as part of the 3rd Amendment to the 2014 Budget, but the RFP process was not completed until early 2015.	

\$27,316,664 \$6,669,283 \$20,647,381

0.0

\$47,656,302 \$16,080,425 \$31,575,877

TOTAL ALL FUNDS - 2015 1ST AMENDMENT



STUDY SESSION AGENDA ITEM

DATE OF STUDY SESSION: April 7, 2015

SUBJECT: Stormwater 5- year Capital Improvement Program (CIP)

FROM: Raymond Gonzales, Deputy County Manager; Norman Wright, Neighborhood Services Director; Jeffery Maxwell, Director of Transportation

AGENCY/DEPARTMENT: Neighborhood Services, Transportation Department

ATTENDEES: Raymond Gonzales, Norman Wright, Jeffery Maxwell

PURPOSE OF ITEM: Overview of the Stormwater 5- year Capital Improvement Program (CIP)

STAFF RECOMMENDATION: Request direction from the Board to proceed with the Stormwater 5-year Capital Improvement Program (CIP) as outlined in this presentation

BACKGROUND:

This is an overview of the Stormwater 5- year Capital Improvement Program (CIP) to request direction from the Board to proceed with the Stormwater 5-year Capital Improvement Program (CIP) as outlined in this presentation

AGENCIES, DEPARTMENTS OR OTHER OFFICES INVOLVED:

County Managers Office, Neighborhood Services, Transportation Department

ATTACHED DOCUMENTS:

PowerPoint Presentation

FISCAL IMPACT:

Either mark $X \square$ if there is no fiscal impact or provide the following information for the recommended action:

Fund(s):	
Cost center(s):	
Self-generated / dedicated revenues:	\$
Annual operating costs:	\$
Annual net operating (cost) / income:	\$
Capital costs:	\$
Expenditure included in approved operating budget:	\$
Expenditure included in approved capital budget:	\$
New FTEs requested:	

Additional Note:

List any Supplemental Information Regarding Fisal Impact.

APPROVAL SIGNATURE	A	I	PI	ŀ	?	0	1	1	A	L	S	I	G	N	A	ľ	П	J	R	1	5
--------------------	---	---	----	---	---	---	---	---	---	---	---	---	---	---	---	---	---	---	---	---	---

APPROVAL OF FISCAL IMPACT:

Les Georala
Todd Leopold, County Manager
Raymond H. Gonzales, Deputy County Manager
Ed Finger, Deputy County Manager

Stormwater Utility Fund Status




Stormwater Utility Spending	2013 Actual	2014 Actual	2015 Budgeted
Beginning Fund Balance	\$ 0.00	\$1,480,023.00	\$2,963,632.00
Revenues	2,030,438.00	1,743,075.00	2,205,400.00
Expenditures	550,415.00	259,466.00	1,555,063.00
Estimated Ending Fund Balance	\$1,480,023.00	\$2,963,632.00	\$3,613,969.00

Budget for 2015 Admin: **\$166,894**

Budget for 2015 program/regulatory needs: \$38,562

Budget for 2015 maintenance: \$80,000

5-year Capital Improvement Program (CIP)



- Overall Estimated Cost to Complete
 - Kenwood-Dahlia Outfall: \$2,892,166
 - Hoffman Drainage Improvements: \$6,475,115
 - Kalcevik Gulch Split Outfall: \$26,629,933
- Project Costs-Initial Phases (First 5 Years)
 - Kenwood-Dahlia Outfall: \$2,892,166
 - Hoffman Drainage Improvements: \$2,948,938
 - Kalcevik Gulch Split Outfall: \$4,247,075

5-year CIP Breakdown



- Year 1 (2015)
 - Kenwood-Dahlia Outfall: \$2,892,000
 - CDBG-DR Grant in Progress
 - Clay Outfall Utilities Relocation: \$100,000
- Year 2 (2016)
 - Hoffman Drainage Improvements: \$2,033,000
- Year 3 (2017)
 - Hoffman Drainage Improvements: \$915,938
- Year 4 (2018)
 - Kalcevik Gulch Split Outfall: \$1,828,506
- Year 5 (2019)
 - Kalcevik Gulch Split Outfall: \$2,418,569

Kenwood-Dahlia Outfall

- Outfall system addresses flooding
 - Estimated cost to complete: \$2,892,166
 - Storm sewer between Highway 85 and BSNF Railroad is the missing link
 - Storm sewer already constructed from Highway 85 to the South Platte River
 - County funding contribution to date is \$9,813,610
 - Cost to date with County and UDFCD funding is \$10,923,730





Hoffman Drainage Improvements

- Improvements address flooding
 - Estimated cost to complete: \$6,475,115
 - Drainage improvements from E 88th Ave to Steele St (Thornton already improved downstream)
 - Road and bridge improvements increase crossing size under Rainbow Ave and Devonshire Blvd – cost estimate is \$4,524,188
 - Drainageway increase channel capacity cost estimate is \$2,978,938
 - County funding contribution to date is \$802,500
 - Cost spent to date is \$296,833
 - Floods currently spill out of the drainageway
 - 36 total residences in floodplain
 - 6 businesses in floodplain

Hoffmar	Drainagewa	y Improvements
	Improvements n	eeded to reduce floodplain
N	Drop structure	Pipe
•	III Inlet	Buildings in floodplain
	Channel	Revised Floodplain
200	Culvert	Existing Floodplain





Hoffman Drainage Improvements

- Road and Bridge Fund
 - \$4,524,188
 - · Devonshire Blvd
 - Rainbow Ave
- Stormwater Utility Fund
 - \$2,033,000
 - Phase 1 (2016)
 - \$915,938
 - Phase 2 (2017)

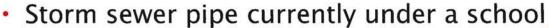






Kalcevik Gulch Split Outfall

- Outfall system addresses flooding
 - Overall estimated cost: \$26,629,933
 - Storm sewer outfall increases pipe size and adds a split outfall to the creek
 - Zone 1 US 36 to 68th Ave \$10,047,349



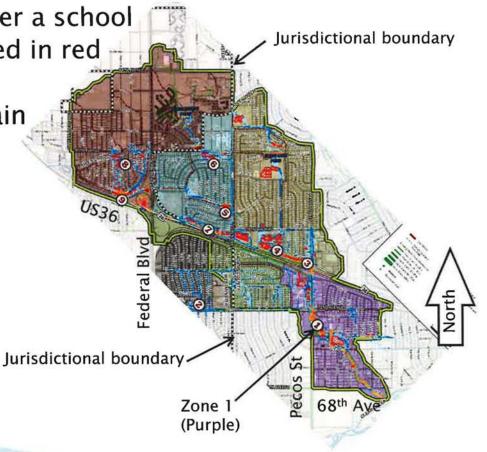
Structures in floodplain indicated in red

3 critical facilities in floodplain

108 total residences in floodplain

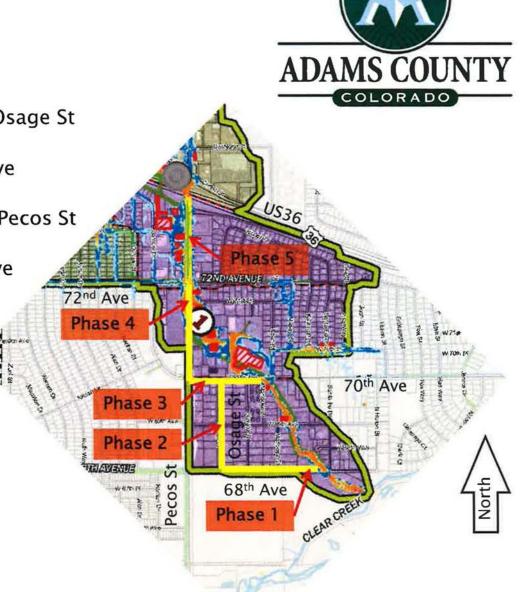
· 14 businesses in floodplain





Kalcevik Gulch Split Outfall

- Zone 1 US 36 to 68th Ave
 - \$10,047,349
 - Phase 1 (2018) \$1,828,506
 - 68th Ave from Kalcevik Gulch to Osage St
 - Phase 2 (2019) \$2,418,569
 - Osage St from 68th Ave to 70th Ave
 - Phase 3 \$2,121,437
 - 70th Ave from Kalcevik Gulch to Pecos St
 - Phase 4 \$2,103,318
 - Pecos St from 70th Ave to 72nd Ave
 - Phase 5 \$1,575,519
 - Pecos St from 72nd Ave to US 36



Recommendation



- Request direction from the Board to proceed with the Stormwater 5-year Capital Improvement Program.
- Request approval from the BOCC to move forward with Stormwater Capital Improvement Program budget amendment in 2nd Quarter of 2015.



STUDY SESSION AGENDA ITEM

DATE:	April 7, 2015	
SUBJECT:	2015-2019 Consolidated Plan, 2015 Annual Action Plan for US Department of Housing and Urban Development	
FROM:	Norman Wright, Neigh	ghborhood Services
AGENCY/DI	EPARTMENT:	Neighborhood Services/Community Development
ATTENDEES	S:	Norman Wright, Joelle Greenland, Esther Ramirez, Stephie Norman Wright, William Wright, Wright, William Wright, Wright, William Wright,
PURPOSE O	F ITEM:	Overview of Consolidated Plan/Annual Action Plan prior to 30- day public comment period and May 12, 2015 public hearing
STAFF REC	OMMENDATION:	Approval to proceed with plans with final approval at May 12, 2015 Board of County Commissioners Public Hearing

BACKGROUND:

Adams County, along with its consultant Community Solutions, Inc. (CSI) is developing a Consolidated Plan: Strategy for Housing and Community Development Programs as a requirement of the US Department of Housing and Urban Development (HUD) to qualify for the Community Development Block Grant (CDBG), the HOME Investment Partnerships Program (HOME) and the Emergency Solutions Grant Program (ESG). The Plan is a comprehensive planning document that identifies the overall housing and community development needs in unincorporated Adams County as well as the Town of Bennett and the cities of Brighton, Commerce City, Federal Heights and Northglenn. In addition, the cities of Thornton and Westminster are part of a consortia with Adams County with respect to the HOME program and therefore, their consolidated plans are linked to the County's with respect to the HUD submittal requirements. The Consolidated Plan accomplishes the following:

- Identifies the housing needs of the low and moderate income residents of unincorporated Adams County, the Town of Bennett and in the cities of Brighton, Commerce City, Federal Heights and Northglenn;
- 2) Assesses the conditions and affordability of housing in the above mentioned areas;
- 3) Identifies the community development needs in these communities;
- Develops a Five-Year Strategy to address housing and community development needs of the low and moderate income residents; and
- 5) Adopts specific actions for 2015 that implement the strategies.

The Annual Action Plan (AAP) shows how funds will be spent in 2015 to address community needs. For Program Year 2015, Adams County's HUD program allocations and program income total is \$2,591,295 (CDBG -\$1,625,647; HOME -\$821,632 and ESG - \$144,016).

STAFF SUMMARY

Federal Grant Process: Adams County, as the Grantee of HUD funds, is responsible for submission of a five year Consolidated Plan that outlines the community needs, establishes goals and priorities of how funds will be targeted/distributed. The Consolidated Plan covering the period from 2015 - 2019 is in the process of being developed and will go before the BOCC on May 12, 2015 for final review and approval. Adams County is also responsible for the annual application for funding. The 2015 AAP is the first plan under the 2015 - 2019 Consolidated Plan and summarizes how this year's CDBG, HOME, and ESG funds will be used. The approved 2015 - 2019 Consolidated Plan and 2015 AAP will be submitted to HUD who will then have 45 days to review and determine final approval. Once approved, contracts will be executed with award recipients and activities can commence that have obtained final HUD required environmental clearances.

CDBG Program: HUD has designated Adams County as an Urban County to receive and administer an annual allocation of CDBG funds. The purpose of the CDBG program is to develop viable urban communities by providing decent housing and a suitable living environment and expanding economic opportunities principally for persons of low and moderate income. At a minimum, 70% of CDBG funds can be used for activities that benefit persons of low and moderate income.

The Urban County designation (currently being renewed) is possible through a partnership between county municipalities and the County. Adams County has entered into inter-governmental agreements with 5 municipal governments in the County and distributes the CDBG allocation by a formula that is based on population and percent of low-income population. Current participating town/cities include the Town of Bennett and the cities of Brighton, Commerce City, Federal Heights and Northglenn.

HOME Program: HUD designated Adams County as a Participating Jurisdiction to receive and administer an annual allocation of HOME program funds. The purpose of the HOME program is: to expand the supply of permanent, decent, safe, sanitary, and affordable housing; to design and implement strategies for achieving an adequate supply of permanent, decent, safe, sanitary, and affordable housing; and to provide participating jurisdictions the various forms of federal housing assistance for serving very low-income and low-income Americans. The cities of Thornton and Westminster have entered into a consortia (currently being renewed) with Adams County for HOME program funds. Allocations are roughly 55% for Adams County and 23% for Westminster and 22% for Thornton. HOME projects are also outlined in the AAP. In addition, Adams County Housing Authority (25%) and Certified Housing Development Corporations (15%) receive allocations out of Adams County's percentage.

ESG Program: The objectives of the ESG program are: to increase the number and quality of emergency shelters and transitional housing facilities for homeless individuals and families; to operate these facilities and provide essential social services; and to help prevent homelessness.

COST & SOURCE OF FUNDING: U.S. Department of Housing and Urban Development

COMBINED FUNDS TOTALING	\$2,591,295.00
CDBG 2015 Allocation	\$1,625,647.00
Grant Administration	\$325,129.00
HOME 2015 Allocation	\$821,632.00
HOME Program Income	\$16,653.56
Grant Administration	\$82,163.00
ESG 2015 Allocation	\$144,016.00

TIMING: Consolidated Plan – 2015-2019 (March 1, 2015 through February 28, 2020) Annual Plan - Program Year 2015 (March 1, 2015 through February 28, 2016)

AGENCIES, DEPARTMENTS OR OTHER OFFICES INVOLVED:

Adams County Community Development, Adams County Neighborhood Services, Adams County Board of County Commissioners, Municipalities in Adams County, other agencies and non-profit organizations, and the public.

ATTACHED DOCUMENTS:

PPT - Consolidated Plan/Annual Action Plan

FISCAL IMPACT:

Either mark X \(\subseteq \) if there is no fiscal impact or provide the following information for the recommended action:

Fund(s):	The second second
Cost center(s):	
Self-generated / dedicated revenues:	\$
Annual operating costs:	\$
Annual net operating (cost) / income:	\$
Capital costs:	\$
Expenditure included in approved operating budget:	\$
Expenditure included in approved capital budget:	\$
New FTEs requested:	

APPROVAL SIGNATURES:

APPROVAL OF FISCAL IMPACT:

Todd Leopold, County Manager

Raymond H. Conzales, Deputy County Manager

Ed Finger, Deputy County Manager



A presentation to the BoCC regarding 2015 – 2019 Consolidated Plan and 2015 Annual Action Plan



- 5 year Strategic Plan
- Currently in Draft Form
 - •126 pages (narratives, data, graphics, etc.)
 - •Discusses how federal housing and community development funds will be used in FY's 2015 2019.
 - Mandatory 30-day public comment period (April 8 – May 11, 2015)



Four Main Functions:

- 1. A planning document for Adams County;
- 2. Serves as an application for federal funds under HUD's CDBG, HOME and ESG formula grant programs;
- 3. Identifies strategies for carrying out Community Development goals; and
- 4. A plan that provides a basis for assessing performance.



Components

- Strategic Plan that sets Goals and Objectives for FY's 2015 - 2019
- Identification of needs and priorities throughout the County through data analysis and consultation with stakeholders



Required Elements

- Citizen Participation Description and Participation Agencies
- Needs Assessment
 Housing, Homeless, Non-homeless Special populations, Community development needs
- Markets Assessment
 - ➤ Housing Costs, Housing Conditions, Public and Assisted Housing
 - ➤ Homeless and Special Needs Facilities and Services
 - **▶**Community Development Assets
- Strategic Plan
 - ➤ Priority Needs
 - ➤ Anticipated Resources
 - **≻**Goals
 - ➤ Homeless, Lead Based Paint, Anti-Poverty Strategies
 - ➤ Monitoring Plan

Project Eligibility

- Activities Benefiting Low- and Moderate-Income Persons (Area/Client Based)
- Activities Which Aid in the Prevention or Elimination of Slums or Blight
- Activities Designed to Meet Community Development Needs Having a Particular Urgency



Annual Action Plan

- The County's AAP describes specifically how federal funds will be spent over the course of the upcoming program year.
- Projects geared to accomplish priorities stated in the Consolidated Plan.
- Funding sources that are covered in this plan are:
 - ➤ Community Development Block Grant (CDBG)
 - ➤ HOME Investment Partnerships (HOME)
 - ➤ Emergency Solutions Grant (ESG)



Annual Action Plan

Major Elements

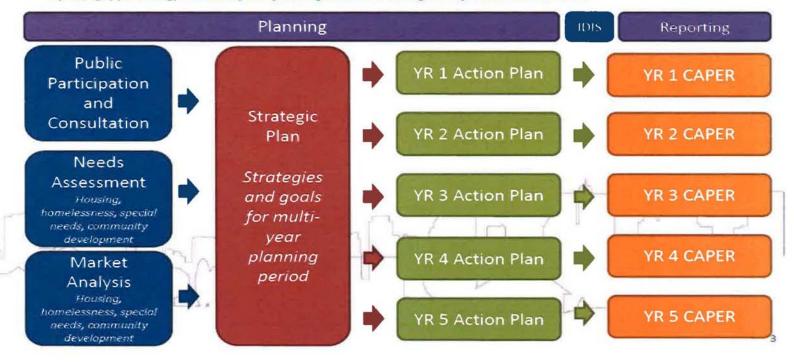
- Anticipated Resources that will be allocated
- Annual Goals and Objectives
- Projects that will be Funded that Year
 - **▶**Descriptions
 - >Funding amounts
 - **≻**Outcomes
- Affordable Housing Production Goals
- Homeless and other Special Needs Activities
- Barriers to Affordable Housing



Planning Cycle

Existing Regulatory Framework 24 CFR Part 91

- Established by regulation in 1995 to create common planning requirements for CDBG, HOME, ESG, HOPWA
- Allows for the plan to be submitted in a "form prescribed by HUD"
- By design, planning, should inform funding decisions that get help where it is needed



Public Outreach

Summer 2014

-Community Needs Survey & Focus Groups

October 27, 2014

-Notice of Funding Availability: e-mail, internet & newspaper

November 4 – 5, 2014

- 4 Informational Public Meetings at the Fair Grounds



Consolidated Plan Priorities & Objectives

PRIORITY 1: HOUSING

Objectives:

- 1. Rental housing is available for the low and very low-income populations where rental housing rates are low
- Affordable housing is located in areas easily adjacent to services including transit
 by the low to moderate- income populations
- 3. Affordable housing is available for low-income renters that want to buy
- 4. Aging housing stock of low to moderate-income owner-occupied units is rehabilitated and/or repaired



Consolidated Plan Priorities & Objectives

PRIORITY 2: COMMUNITY AND ECONOMIC DEVELOPMENT

Objectives:

- 1. More job services and job creation for Adams County residents
- 2. Public facilities and community resources are created and enhanced to support low to moderate-income populations
- 3. Invest strategically in neighborhoods to assist in revitalization



Consolidated Plan Priorities & Objectives

PRIORITY 3: SENIORS AND OTHER PRIORITIZED POPULATIONS

Objectives:

- 1. Prioritized populations have housing options, especially those earning less than 40% AMI
- 2. Services available for at-risk children
- 3. Prioritized populations are educated about housing and service options
- 4. Housing and services options near transit are enhanced for prioritized populations
- 5. Integration of prioritizes population into the community



2015/2016 HUD Allocations

CDBG: \$1,625,647

20% Administration

Divided among Participating Jurisdictions

HOME \$821,632

10% Administration

Divided among Consortia

ESG \$144,016

Administration through Linkages



Next Steps

- April 8 May 10, 2015 Public Comment Period
- May 12, 2015 BoCC Public Hearing
- Submit Consolidated Plan/AAP to HUD
 - 45 day review period
- Once approved:
 - Award recipients provide necessary documents
 - Environmental Clearance
 - Contracts Executed
 - Funding distributed mid-summer

APPENDIX SLIDES

CDBG/HOME/ESG Funding Projects

2015/16 CDBG PROJECTS			
Jurisdiction	Project Description	Project Amount	Priority Type
City of Brighton	Almost Home & Sidewalk/ADA Ramps	\$193,601	Housing/Infrastructure
City of Commerce City	Sidewalks/ADA Retrofits	\$165,000	Infrastructure
City of Federal Heights	Minor Home Repair/Rental Inspector	\$115,026	Housing/Code Enforcement
City of Northglenn	Larsen Park	\$264,987	Public Facility
Town of Bennett	Public Service	\$15,587	Public Service
Arapahoe County Weatherization Program	Weatherization program /Energy audits	\$35,409.84	Housing
Arising Hope	Housing Acquisition	\$289,000	Housing
Children's Outreach	Roofing Project	\$75,000	Public Facility
Brothers	Repaint Houses Positive for Lead	\$16,793	Housing
Mapleton School District	Playground Equipment	\$128,093	Public Facility
Slums & Blight (Adams County)	Spot Blighting Projects	\$414,413	Infrastructure

2015	/16	HOME	PRO	IECTS
The state of the s	All lands of the land	the state of the s	The Contract of the last	San Street Square Committee

Agency	Project Description	Project Amount
Archway Housing & Services (CHDO)	Complete Phase 3 of Greenleaf apartments Rehabilitation, Stair Repair & Structural replacement and Steel Fabrication to address health and safety concerns (Certified Housing Development Organization)	\$51,558
Eastern Slope Housing	Develop affordable senior housing in the community that provides support services and independent living	\$75,000

2013 ESG Funding Projects		
Agency	Project Description	Project Amount
Growing Home	Travel expenses(fuel for shelter van, bus tokens, and motel vouchers); Rental Assistance; Salary for data entry into the required Homeless Management Integration System	\$55,089

2014/15 ESG Funding Projects		
Agency	Project Description	Project Amount
Almost Home	Essential Shelter Operations: rent, utilities, insurance, and maintenance; Rental Assistance; Salary for data entry into the required Homeless Management Integration System	\$30,000
Arising Hope	Essential Services of: Travel, washer/dryer purchase for shelter; Supplies; Printing of informational material; motel vouchers	\$22,000
Growing Home	Essential Services of: Salary & Fringe of van driver & Parent Educator; Travel expenses of fuel for shelter van; bus tokens; Motel Vouchers; Rental Assistance; Salary for data entry into the required Homeless Management Integration System	\$80,000